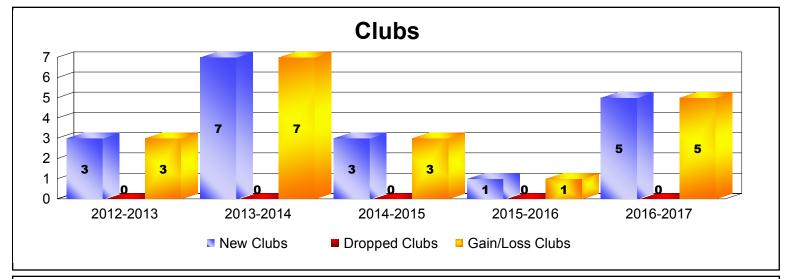
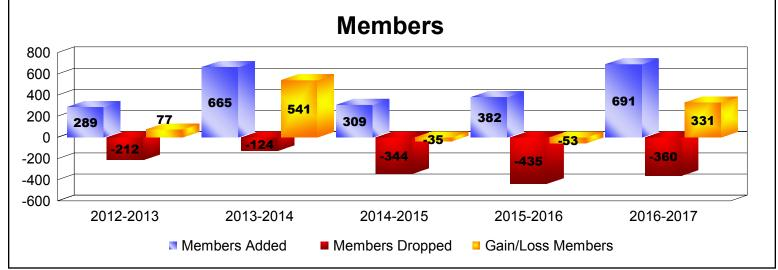
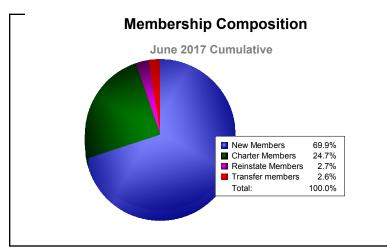
District 320 B

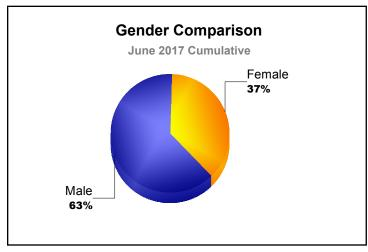
As of June 2017 Cumulative

Year	New Clubs	Dropped Clubs	Gain/ Loss Clubs	New Members	Charter Members	Reinstate Members	Transfer Members	Total Member Added	Total Members Dropped	Gain/ Loss Members
2012-2013	3	0	3	115	162	10	2	289	-212	77
2013-2014	7	0	7	401	235	26	3	665	-124	541
2014-2015	3	0	3	210	87	8	4	309	-344	-35
2015-2016	1	0	1	246	92	43	1	382	-435	-53
2016-2017	5	0	5	483	171	19	18	691	-360	331
Average	4	0	4	291	149	21	6	467	-295	172









MBR0065 Page 1 of 1 7/21/2017 12:52:01PM